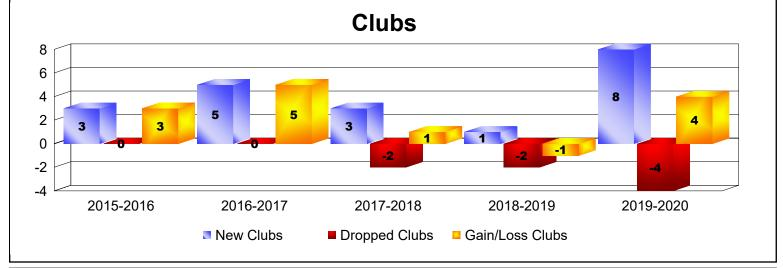
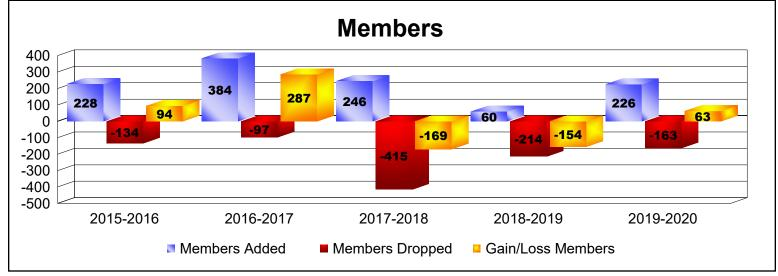
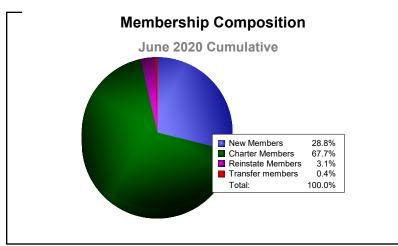
District R 3

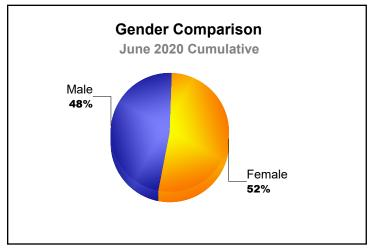
As of June 2020 Cumulative

Year	New Clubs	Dropped Clubs	Gain/ Loss Clubs	New Members	Charter Members	Reinstate Members	Transfer Members	Total Member Added	Total Members Dropped	Gain/ Loss Members
2015-2016	3	0	3	129	79	6	14	228	-134	94
2016-2017	5	0	5	228	149	7	0	384	-97	287
2017-2018	3	-2	1	127	67	51	1	246	-415	-169
2018-2019	1	-2	-1	33	24	3	0	60	-214	-154
2019-2020	8	-4	4	65	153	7	1	226	-163	63
Average	4	-2	2	116	94	15	3	229	-205	24









MBR0065 Page 1 of 1 7/7/2020 3:47:02AM